Heater Controller General Catalog



HCA





AHC3



ACC



HCV



HCF



HCP



HCS



HHC2



SSC



UVPC-3.6V



UVPC-1500V

Heat-tech

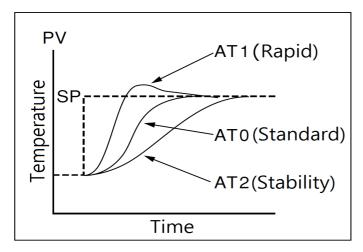
- 1 Thermocontroller built-in heater controller HCA series
- 2 High-performance air blow heater controller AHC3 series
- 3 Air Blow Cooler controller ACC series
- 4 Manual halogen heater controller HCV series
- 5 Heater controller feedback type for Pyrometer (Rradiation thermometer) HCF series
- 6 Pulse input heater controller for halogen heater HCP series
- 7 Speed proportional heater controller HCS series
- 8 High-performance heater controller HHC2 series
- 9 Stepset Controller Profile-maker SSC series
- 10 For Ultraviolet rays point type irradiator UVP-30 Manual power supply controller UVPC3.6V
- 11 For cold cathode low pressure mercury lamps, For Ultraviolet rays point type irradiator UVP-60 Manual power supply controller UVPC-1500V
- 12 Power Cable for Heater Controller

Series Mode	HCA	AHC3	ACC	HCV	HCF	HCS	HCP	HHC2	SSC	UVPC
Conformity										
Air Blow Heater ABH•DGH•VAH	0	0	×	0	0	0	×	0	0	×
Air Blow Cooler ABC	X	0	0	X	×	×	X	X	X	X
Halogen Heater HPH+HLH+HRH	X	×	×	0	0	0	0	0	0	Х
Far-infrared Heater FPH•FLH•PHX	0	×	×	0	0	0	×	0	0	×
Ultraviolet rays point type irradiator UVPC	X	×	×	Х	Х	Х	×	×	X	0
Temperature setting										
Temperature Controller-Thermocouple Input Specification	0	0	0	Х	0	0	X	0	0	×
Temperature controller-Radiation thermometer input specification	0	0	0	Х	0	0	Х	0	0	Х
Manual dial	×	Х	×	0	Х	0	×	0	×	×
Digital setting	×	×	×	×	×	Х	×	×	0	×
Flow control										
Digital flow meter	0	0	0	Х	Х	Х	Х	Х	Х	×
Mass flow meter	X	0	0	Х	Х	Х	×	×	×	×
Manual valve	0	0	0	×	×	×	×	×	×	×
Pressure gauge	×	0	0	×	×	×	×	×	×	×
Stop valve	×	0	0	×	×	×	×	×	×	×
Stop valve off delay timer	×	0	0	×	×	×	×	×	×	×
Heating control										
Feedback heating control	0	0	Х	Х	0	0	×	0	0	×
Overheating prevention control	0	0	×	×	ŏ	0	×	ŏ	0	×
Preheating control	×		×	×	ō	0	×	Ö		×
High-low control	×		×	×	ŏ	0	×	ŏ		×
One shot heating	×		×	×	×	×	×	Ö	0	×
Stairs control	×	×	×	×	×	×	×	×	0	×
Trapezoid / Square heating	×	×	×	×	×	×	×	×	0	×
Sine curve heating	×	×	×	×	×	×	×	×	0	×
Data logging	×	×	×	×	×	×	×	×	0	×
Lock-in thermography method heat source control	×	×	×	×	×	×	0	×	×	×
Multiple heater control	Ô	Ô	×	×	×	×	0	Ô	Ô	×
Communication			^	^	^	^	0		0	^
Remote control function	0	0	0	0	0	0	X	0	0	0
Analog communication function	×		0	×	0	0	Ô	0		×
RS-485 communication	Ô	0	0	×	0	0	×	0		×
IOT function	×		0	×	×	0	×	0		×
Alarm	^	U	U	^	^	U	^	0	0	_ ^
Heater burnout alarm	0	0	X	0	0	0	Х	0	0	×
Heater overheat alarm	0	0	×	×	×	×	×	ő	0	×
	×		×	×	×	×	×	0		×
Cooling air shortage alarm	×		×	×	×	×	×	0		×
Cooling water shortage alarm										_
Gas flow shortage alarm	0	00	0	X	X	X	X	0	0 0	X
Low gas pressure alarm				X	X	X	×	-		X
Cooling fan stop alarm	Х	0	Х	Х	Х	Х	0	0	0	Х
Additional										
Front protection rail	0	0	0	0	0	0	0	0	0	0
Rear protection rail	0	0	0	0	0	0	0	0	0	0
Handle	0	0	0	0	0	0	0	0	0	0
AC power supply for cooling fan	0	0	X	0	0	0	0	0	0	X
DC power supply for cooling fan and radiation thermometer	0	0	×	0	0	0	0	0	0	X
Radiation thermometer (Pyrometer)	0	0	0	×	0	0	X	0	0	X
Flexible stand for radiation thermometer	0	0	0	×	0	0	×	0	0	×
Power cable	0	0	0	0	0	0	0	0	0	0

1.Thermocontroller built-in heater controller HCA series

[Attention] HCA series can not control the halogen heater. The control of the halogen heater recommends HCV series, HHC2 series, and SSC series.





HCA has a built–in high–performance thermocontroller, handling is easy. By overheating zero setting, providing a stable heating.

[Specifications]

D/#	Voltage	Current	Control	Supervisor function
HCA-AC100~240V-15A	AC100~240V	15A	1pcs	None
HCA-AC100~240V-30A	AC100~240V	30A	1pcs	None
HCAR-AC(In)V/(Out)V-15A	AC100~240V	30A	1pcs	None
HCASV-AC100~240V-15A	AC100~240V	15A	1pcs	Built-in
HCASV-AC100~240V-30A	AC100~240V	30A	1pcs	Built-in
HCAW-AC100~240V-15A	AC100~240V	15A	2pcs	None
HCAW-AC100~240V-30A	AC100~240V	30A	2pcs	None
HCAFM-AC100~240V-15A	AC100~240V	15A	1pcs	None
HCAFM-AC100~240V-30A	AC100~240V	30A	1pcs	None
HCAFMSV-AC100~240V-15A	AC100~240V	15A	1pcs	Built-in
HCAFMSV-AC100~240V-30A	AC100~240V	30A	1pcs	Built-in
Please contact us. about 50A ,100A and 150A products.				

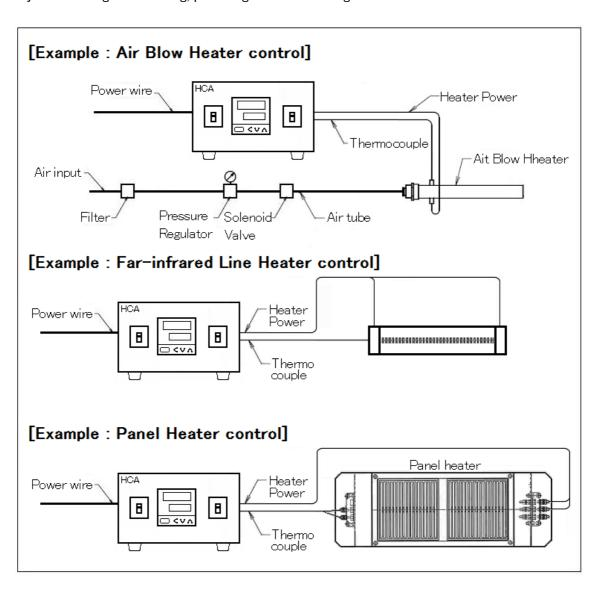
Option

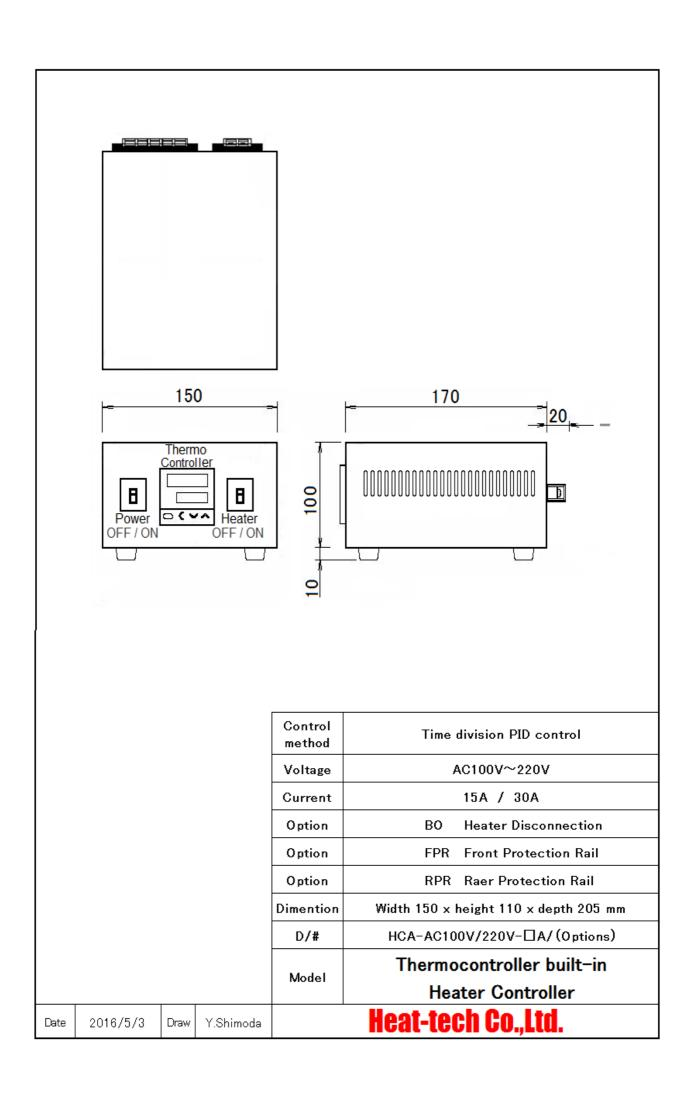
Ориоп			
D/#	Item and Description		
ВО	Heater burnout detection		
RS-485	RS-485 Communication for IOT		
PS	Non-airflow Alarm and current cut-off.		
FPR	Front Protection Rail		
RPR	Rear Protection Rail		
LH	LH Lifting Handle		
Power Ca	Power Cable Manufacture the specification of the power cable.		

1-1.Standerd type HCA



HCA has a built-in high-performance thermocontroller, handling is easy. By overheating zero setting, providing a stable heating.





1-2.Supervisor-function built-in HCASV



HCASV has a built-in high-performance thermocontroller, handling is easy.

By overheating zero setting, providing a stable heating.

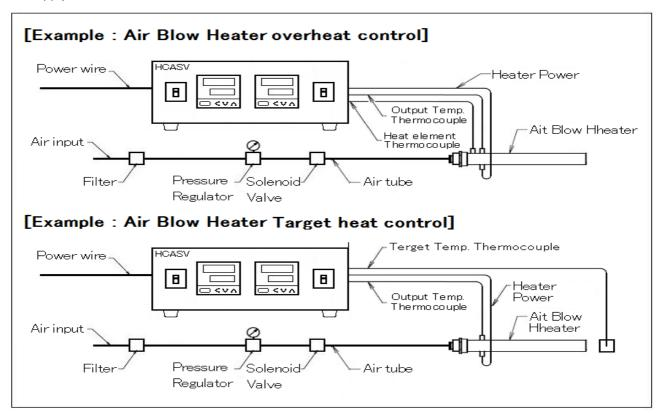
1 heater is watched and controlled by 2 of thermocontroller.

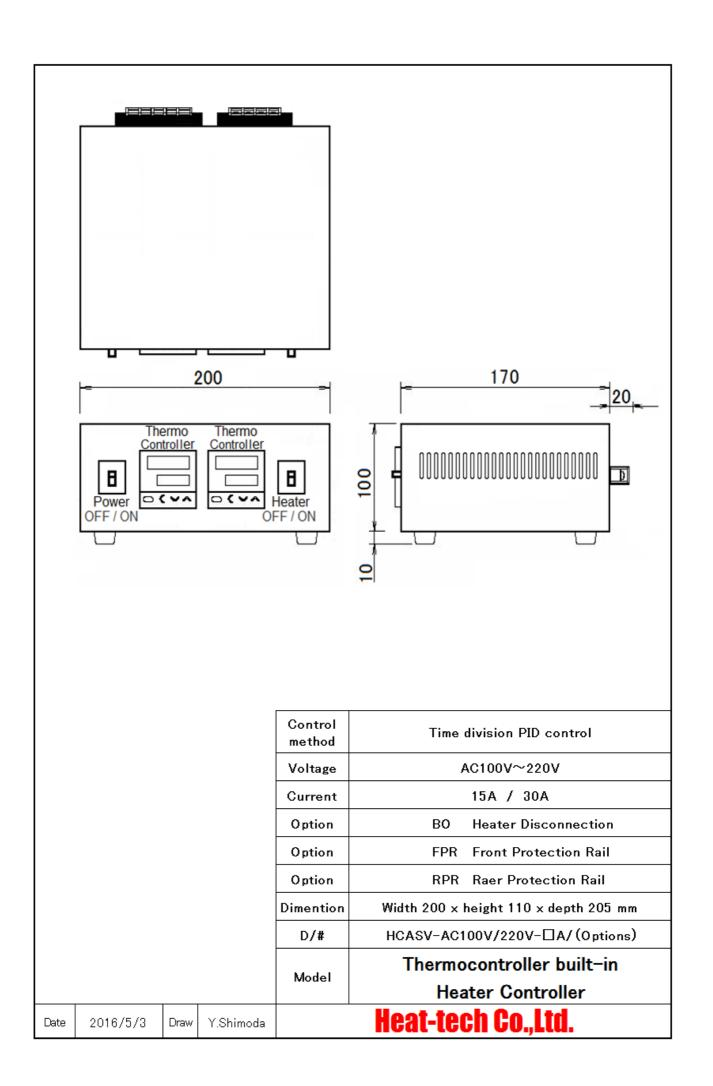
[Example : Air Blow Heater overheat control]

In a hot-air outlet thermocouple input, it will control the hot air to the proper temperature. It will monitor the excessive rise in temperature of the Air Blow Heater in the heating element temperature thermocouple. When the excessive temperature rise occurs, it will send an alarm to cut off the heater power supply.

[Example : Air Blow Heater Target heat control]

The target thermocouple input, it will control the object at an appropriate temperature. It will monitor the excessive rise in temperature of the hot air heater in a hot air exit thermocouple. When the excessive temperature rise occurs, it will send an alarm to cut off the heater power supply.





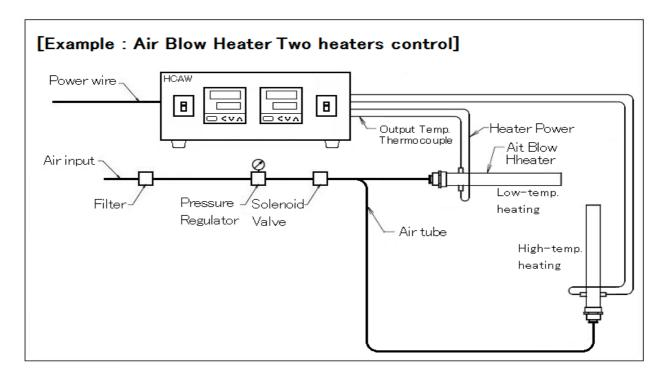
1-3.Two heaters control type HCAW

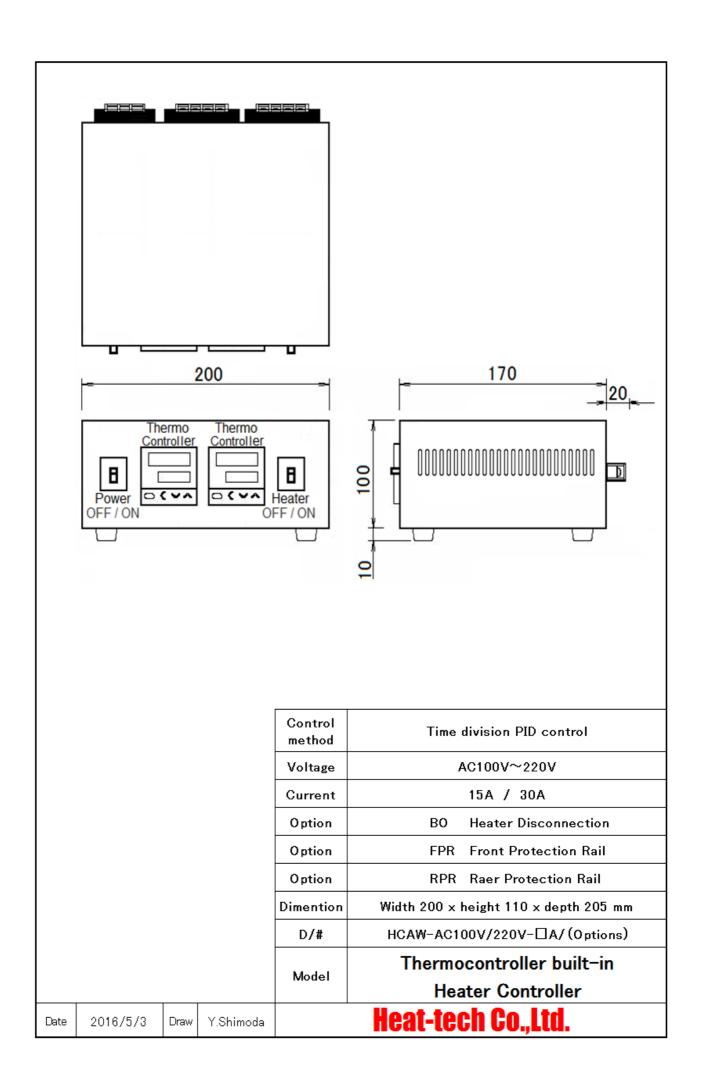


HCAW can control two heaters at the same time, such as the air blow heater, the far infrared rays line heater, and far infrared rays panel heater.

Since the thermocontrollers are equipped with two, user can set the temperature individually. HCAW has a built-in high-performance thermocontroller, handling is easy.

By overheating zero setting, providing a stable heating.





1-4. Thermocontroller & Flow control type HCAFM

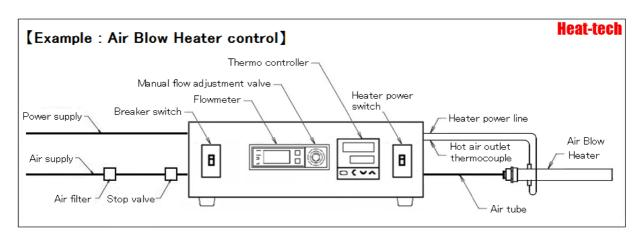


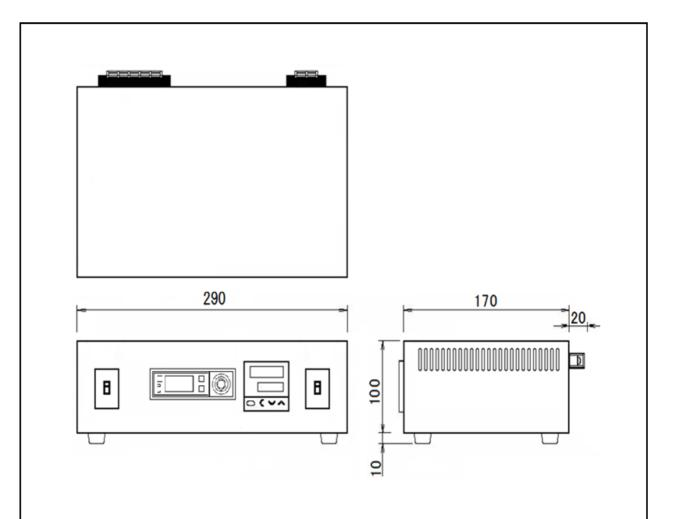
Temperature control and flow control of the Air Blow Heater can be performed.

By overheating zero setting, providing a stable heating.

The flow control valve can adjust the flow rate.

The built-in no-gas heating prevention function and prevents heat damage to the heater. Since the main power switch and the heater power switch are separated, user can start the heating after the temperature setting.





Option

0 000011	
во	With heater burnout detection and display.
PS	Air Blow Heater and terminal cooling air pressure shortage alarm
RS-485	RS-485 Communication
AirV	Air opening and closing valve
SV	Supervisor function for Over-heat protect or Target-heating
HL	High-Low Control for rapid-heating or preheating
TMR	The setting timer one-shot heating and mounting surface.
R&H	Front Protection Rail, Rear Protection Rail and Lifting Handle

[Note] When the to add a function, there is that the external dimensions changes.

Control	Time division PID control		
Voltage	AC100V~240V		
Current	15A / 30A / 50A / 100A / 150A		
Flow rate	0 ~ 200L/min		
Dimention	Width 290 x height 110 x depth 205 mm		
D/#	D/# HCAFM-□A-200L/(Option)		
M- I-I	Thermocontroller built-in		
Model	Heater Controller		

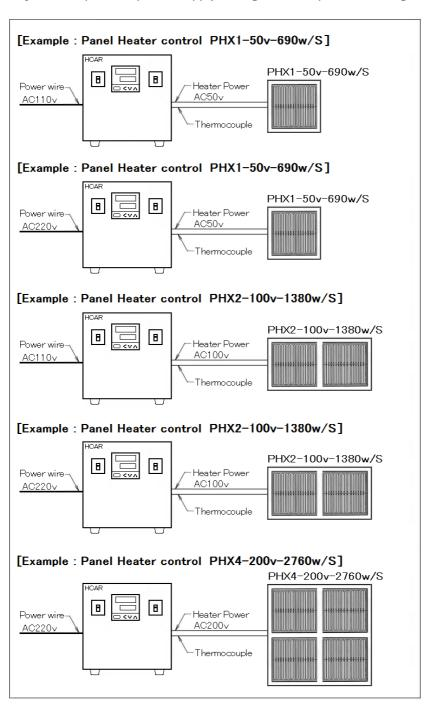
Date 2019/4/5 Draw Y.Shimoda Heat-tech Co.,Ltd.

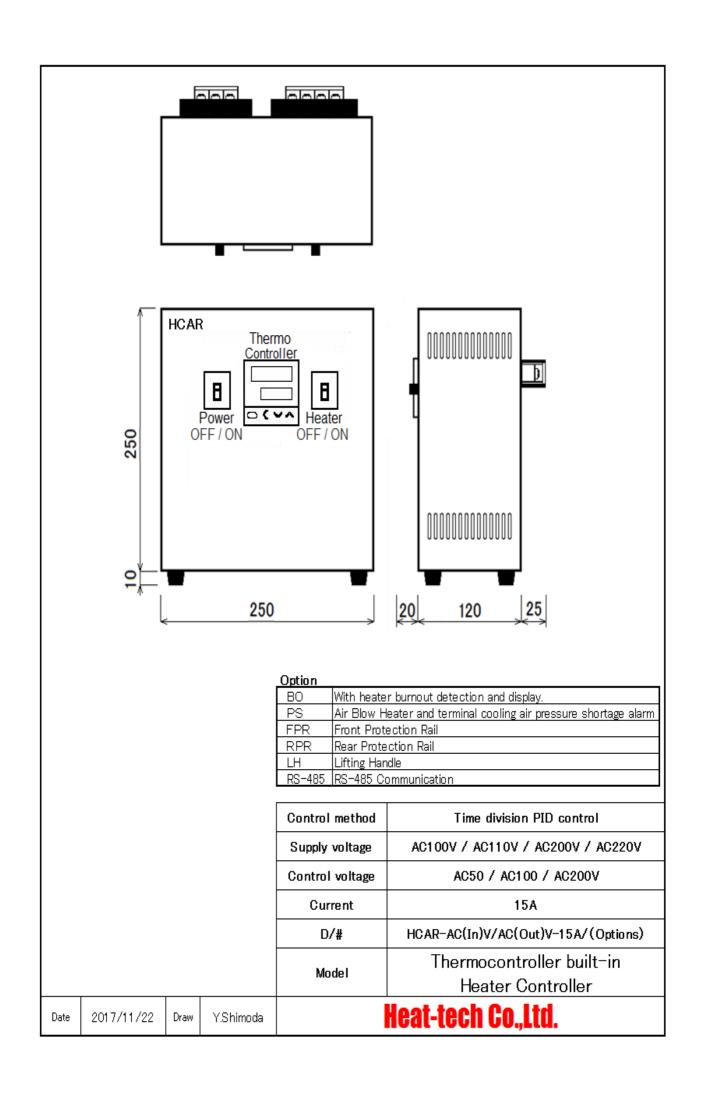
1-5.Down Voltage Regulatorr type HCAR



[Example: Panel Heater control]

Adjust the specified power supply voltage to the specified voltage and control the heater.





2. High-performance air blow heater controller AHC3 series



AHC3 is a heater controller that combines options with basic functions and is customized for use. By overheating zero setting of the thermocontroller, it makes the stable hot-air heating. At a flow rate management by a flow control valve with a float-type flow meter, a flow control valve with a digital flow meter, or mass flow controller, to ensure the reproducibility of the

Color universal design type can be specified CUD as an option. White, blue and yellow indicator lights, Blue and Yellow operation buttons. The color scheme is easy for anyone to see.

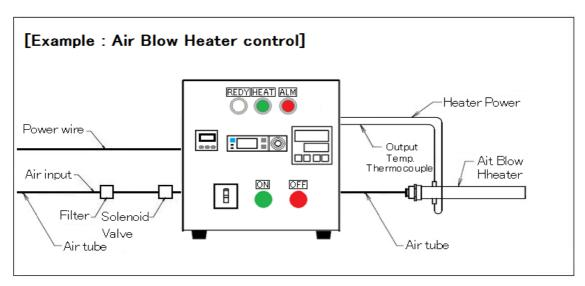
Thermocontroller on-board of the option selected, there is a thermocouple specification or a radiation thermometer specification.

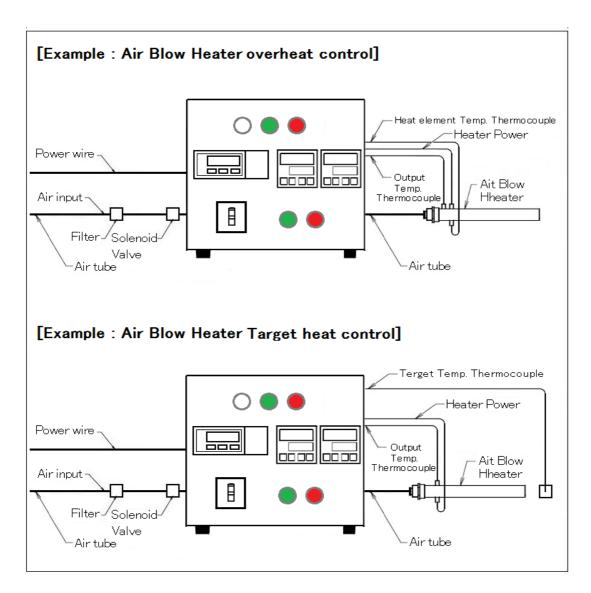
In option selected, user can control of ON-OFF and the voltage is possible with the outside signal. The IOT-function of the option selected, user can confirm data such as, the set temperature, heating temperature, operation time, operation number of times, heater exchange number of Using a duplication sensor of the optional selected, a over temperature alarm management is possible. Using a one-shot timer of the optional selected, an precision heating examination is possible.

AHC3 Basic Specifications Thermocontroller & digital flow meter

By overheating zero setting of the thermocontroller, it makes the stable hot-air heating. At a flow rate management by the flow control valve with a digital flow meter, to ensure the reproducibility of the amount of heat supplied.

The built-in no-gas heating prevention function and prevents heat damage to the heater.





[Model configuration list]

<u> rivioaeic</u>	<u>onfiguration list</u>	<u>, </u>		
Basic	Thermo	Electric	Gasflow	
Model	Controller	Current	Quantity	Contents
AHC3				Airblow Heater Controller
	No symbol (sta	andard)		Thermo-couple input
	TP			Pyrometer input
		15A		Control Electric current 15A
		30A		Control Electric current 30A
		50A		Control Electric current 50A
		100A		Control Electric current 100A
			200L	Gas control flow rate 200L/min
			1000L	Gas control flow rate 1000L/min

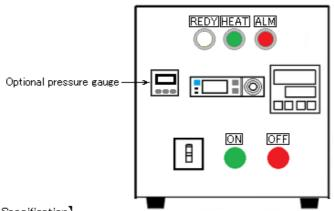
[Basic Specifications]

[Basic Specifications]	
Power voltage	Single-phase AC100V ~ 240V 50 / 60Hz
Control current	15A / 30A /50A / 100A
Thermocontroller	Surface mount thermocouple input type
Thermocontrol system	Time division PID control
Air flow meter	Thermal flow meter
Air flow rate setting	Manual control valve
Air flow rate (l / min)	2~200 / 10~1000
Air input	Taper thread for pipes
Air output	Taper thread for pipes
Usage environment	Temperature 0 ~ 45 °C Humidity 10% to 95% (non-condensing)
External dimensions	Width 250 x height 250 x depth 250 mm

[Additional Specifications]

Additional Speci			
<u>Abbreviation</u>	Contents		
CUD	Color universal design type white-blue-yellow indicator light and operation switch.		
RC1	Heating start or stop in the signal from outside		
SV	Over-heat Alarm. (For ABH/DGH□v-□w/□□/+2S type)		
HL	High-Low Control for rapid-heating or preheating		
TMR1	Mounting surfaceFor one-shot heating		
AirV	Air opening and closing valve		
OFDT	Air closing valve, heating stop after the cooling timer 5 minutes		
RSP	Specified thermocontroller temp. in 4-20mA		
MON	The temperature of the hot air is output to the outside as a 4-20mA signal.		
MON	The flow rate of the supply gas is output to the outside as a 4-20mA signal.		
MON	The pressure of the supply gas is output to the outside as a 4-20mA signal.		
RS485	RS-485 Communication		
IOT	IOT function		
ВО	With heater burnout detection and display. With current limiter.		
AP	Air Blow Heater and terminal cooling air pressure shortage alarm		
FPR	Front Protection Rail		
RPR	Rear Protection Rail		
TP	Thermo controller: Pyrometer input		
PM	Pyrometer mounted surface.		
FX570	Flexible Stand for Pyrometer		
Pyrometer	Pyrometer to choice of applications, and then fitted adjusted to the heater controller.		
Power Cable	Manufacture the specification of the power cable.		
+α	If user need a function other than the above, please contact us.		

[Note] When the to add a function, there is that the external dimensions changes.



【Basic Specification】

Single-phase AC100V \sim 240V 50 $/$ 60Hz	
15A / 30A / 50A / 100A	
Surface mount thermocouple input type	
Time division PID control	
Thermal flow meter	
Manual control valve	
2~200 / 10~1000	
Taper thread for pipes	
Taper thread for pipes	
Temperature 0 \sim 45 $^{\circ}$ C Humidity 10% to 95% (non-condensing)	
Width 250 x height 250 x depth 250 mm	

【Additional Specifications】

-
Color universal design type white-blue-yellow indicator light and operation switch.
Surface-mounted pressure gauge
Heating start or stop in the signal from outside
Over-heat Alarm. (For ABH/DGH🗆 v-🗆 w/🗆 🗆 /+2S type)
High-Low Control for rapid-heating or preheating
Mounting surfaceFor one-shot heating
Air opening and closing valve
Air closing valve, heating stop after the cooling timer 5 minutes
Specified thermocontroller temp. in 4-20mA
The temperature of the hot air is output to the outside as a 4-20mA signal.
The flow rate of the supply gas is output to the outside as a 4-20mA signal.
The pressure of the supply gas is output to the outside as a 4-20mA signal.
RS-485 Communication
IOT function
With heater burnout detection and display. With current limiter.
Air Blow Heater and terminal cooling air pressure shortage alarm
Front Protection Rail
Rear Protection Rail
Thermo controller: Pyrometer input
Pyrometer mounted surface.
Flexible Stand for Pyrometer
Pyrometer to choice of applications, and then fitted adjusted to the heater controller.
Manufacture the specification of the power cable.
If user need a function other than the above, please contact us.

[Note]

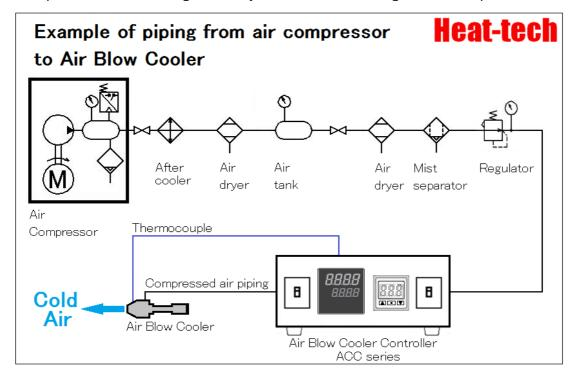
When the to add a function, there is that the external dimensions changes.				D/ ‡	AHC3-□/□A-□L/Add. Spec.
				Model	High-performance Air Blow Heater controller
Date	2022/5/12	Draw	Y.Shimoda		Heat-tech Co.,Ltd.

3.Air Blow Cooler controller ACC series



♦ Feature ◆

ACC performs stable cooling control by feedback control using a thermocouple.



[Specifications]

D/#	Features
ACC-0.7MPa-300L	Temperature controller surface mounted
ACCP-0.7MPa-300L	Temperature controller and pressure gauge surface mounted
ACCPFM-0.7MPa-200L	Temperature controller, pressure gauge and flow meter surface mounted
ACCPFM-0.7MPa-300L	Temperature controller, pressure gauge and flow meter surface mounted

Options	
D/#	Item and Description
TP	Thermo controller: Pyrometer input
TMR1	Mounting surfaceFor one-shot cooling
TMR2	Mounting surfaceFor thermal holding time
TMR3	Mounting surfacecooling time for the predictive maintenance
RC1	Cooling start or stop in the signal from outside
RC2	Specified output voltage in 4-20mA from outside
RSP	Specified thermocontroller temp. in 4-20mA
MON	Monitor, Output 4-20mA signal the temperature of the cooling object.
RS485	RS-485 Communication
IOT	IOT function
TCB	Thermocouple break alarm
AP	Cooling air pressure shortage alarm
FPR	Front Protection Rail
RPR	Rear Protection Rail
PM	Pyrometer mounted surface.
FX570	Flexible Stand for Pyrometer
Pyrometer	Pyrometer to choice of applications, and then fitted adjusted to the heater controller.
Power Cable	Manufacture the specification of the power cable.
+α	If user need a function other than the above, please contact us.

[Note] When the to add a function, there is that the external dimensions changes.

Standard type ACC



ACC has a separate main power switch and cooler start switch, so user can start cooling after setting the temperature.

And, it is possible to report that the cooling temperature has not been reached as an option. In addition, the jetting temperature can be externally output to 4–20mA as an option.

Built-in pressure gauge ACC/P



ACC/P has a separate main power switch and cooler start switch, so user can start cooling after setting the temperature.

And, it is possible to report that the cooling temperature has not been reached as an option. In addition, the jetting temperature can be externally output to 4-20mA as an option.

The ACC/P is equipped with a pressure gauge so that user can visually check the pressure. And, a pressure shortage alarm can be issued.

In addition, the pressure can be externally output to 4-20mA as an option.

Built-in pressure gauge and flowmeter ACC/P/FM





ACC/P/FM has a separate main power switch and cooler start switch, so user can start cooling after setting the temperature.

And, it is possible to report that the cooling temperature has not been reached as an option. In addition, the jetting temperature can be externally output to 4-20mA as an option.

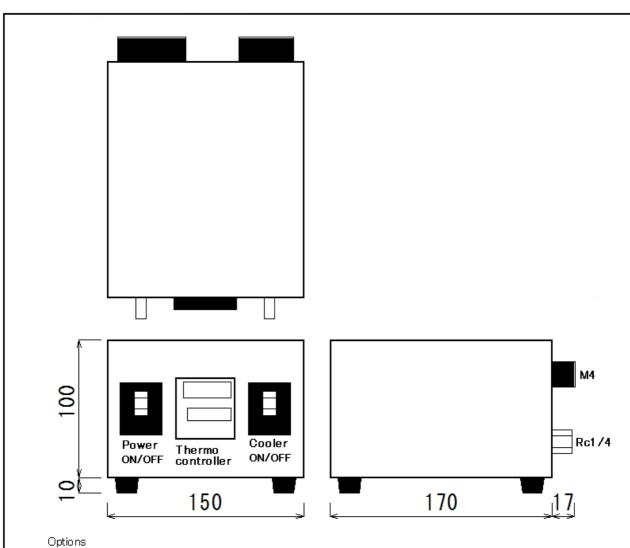
The ACC/P/FM is equipped with a pressure gauge so that user can visually check the pressure. And, a pressure shortage alarm can be issued.

In addition, the pressure can be externally output to 4-20mA as an option.

The ACC/P/FM is equipped with a flow meter to visually check the flow rate.

And, a flow rate shortage alarm can be issued.

In addition, the flow rate can be externally output to 4-20mA as an option.



D/#	Item and Description			
TP	Thermo controller: Pyrometer input			
TMR1	Mounting surfaceFor one-shot cod	ling		
TMR2	Mounting surfaceFor thermal holding	ng time		
TMR3	Mounting surfacecooling time for t	he predictive ma	intenance	
RC1	Cooling start or stop in the signal fro	Cooling start or stop in the signal from outside		
RC2	Specified output voltage in 4-20mA from outside			
RSP	Specified thermocontroller temp. in 4-20mA			
MON	Monitor, Output 4-20mA signal the temperature of the cooling object.			
RS485	RS-485 Communication	FPR	Front Protection Rail	
IOT	IOT function	RPR	Rear Protection Rail	
тсв	Thermocouple break alarm PM Pyrometer mounted surface.			
AP	Cooling air pressure shortage alarm FX570 Flexible Stand for Pyrometer			
Pyrometer	Pyrometer to choice of applications, and then fitted adjusted to the heater controller.			
Power Cable	Manufacture the specification of the power cable.			

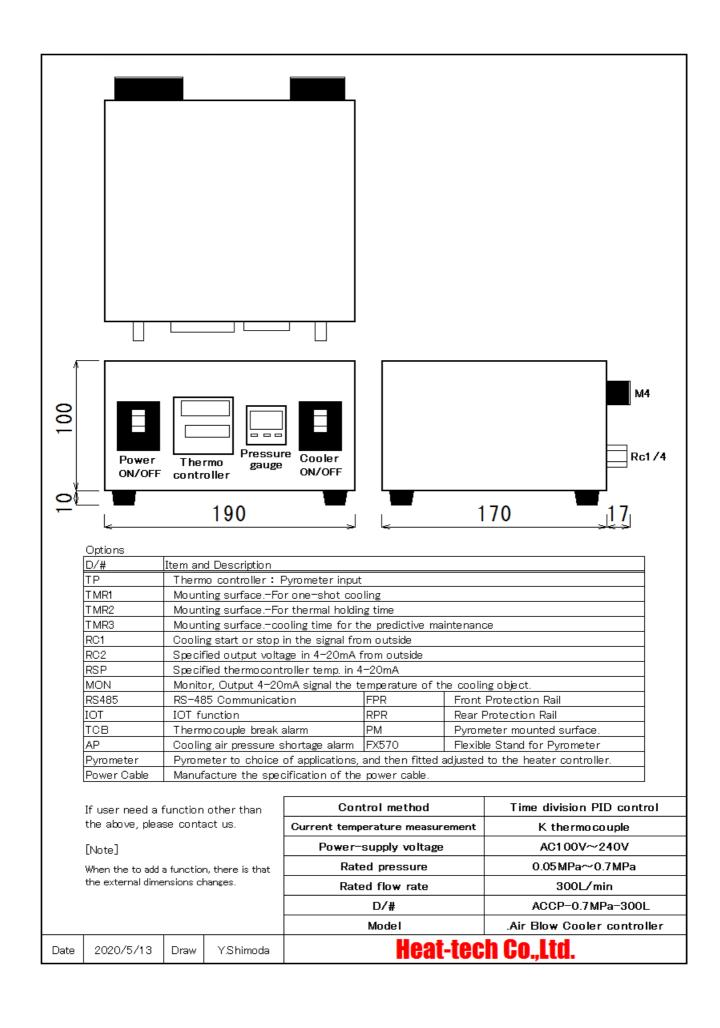
If user need a function other than the above, please contact us.

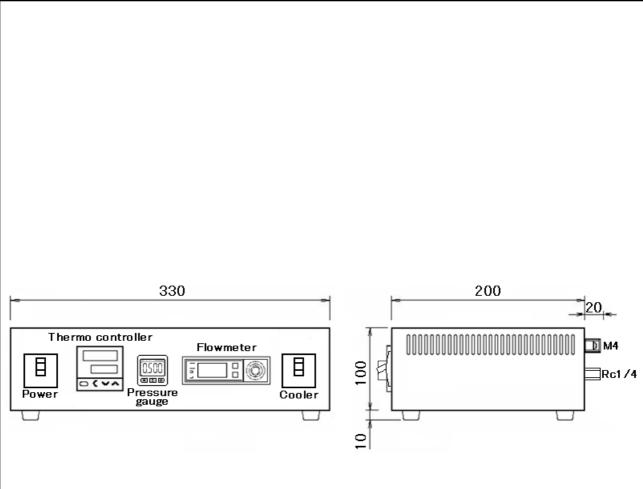
[Note]

When the to add a function, there is that the external dimensions changes.

Control method	Time division PID control		
Current temperature measurement	K thermocouple		
Power-supply voltage	AC100V~240V		
Rated pressure	0.05MPa∼0.7MPa		
Rated flow rate	300L/min		
D/#	ACC-0.7MPa-300L		
Model	.Air Blow Cooler controller		
Heat-tech Co Itd			

Date 2020/5/13 Draw Y.Shimoda Heat-tech Co.,Ltd.





Options

D/#	Item and Description			
TP	Thermo controller: Pyrometer input			
TMR1	Mounting surfaceFor one-shot cod	oling		
TMR2	Mounting surfaceFor thermal holding	ng time		
TMR3	Mounting surfacecooling time for t	he predictive ma	intenance	
RC1	Cooling start or stop in the signal fro	Cooling start or stop in the signal from outside		
RC2	Specified output voltage in 4-20mA from outside			
RSP	Specified thermocontroller temp. in 4-20mA			
MON	Monitor, Output 4-20mA signal the t	emperature of th	ne cooling object.	
RS485	RS-485 Communication	FPR	Front Protection Rail	
IOT	IOT function	RPR	Rear Protection Rail	
TCB	Thermocouple break alarm PM Pyrometer mounted surface.			
AP	Cooling air pressure shortage alarm FX570 Flexible Stand for Pyrometer			
Pyrometer	Pyrometer to choice of applications, and then fitted adjusted to the heater controller.			
Power Cable	Manufacture the specification of the power cable.			

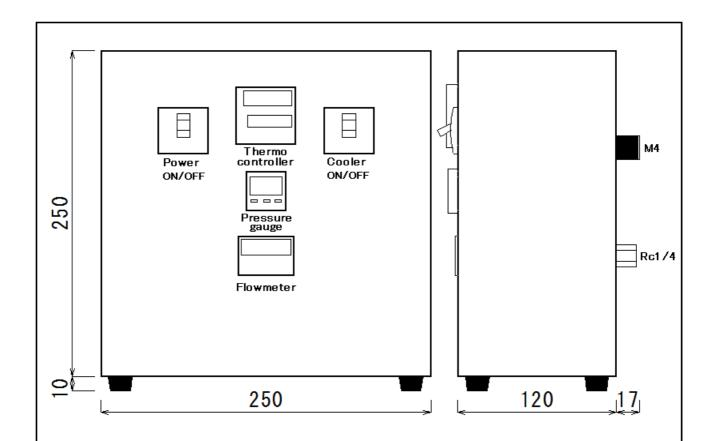
If user need a function other than the above, please contact us.

[Note]

When the to add a function, there is that the external dimensions changes.

Control method	Time division PID control		
Current temperature measurement	K thermocouple		
Power-supply voltage	AC100V~240V		
Rated pressure	0.05MPa∼0.7MPa		
Rated flow rate	300L∕min		
D/#	ACCPFM-0.7MPa-200L		
Model	Air Blow Cooler controller		
Hand took On Had			

Date 2020/9/2 Draw Y.Shimoda **Heat-tech Co.,Ltd.**



Options

D/#	Item and Description			
TP	Thermo controller: Pyrometer input			
TMR1	Mounting surfaceFor one-shot cod	oling		
TMR2	Mounting surfaceFor thermal holding	ng time		
TMR3	Mounting surfacecooling time for t	he predictive ma	intenance	
RC1	Cooling start or stop in the signal fro	Cooling start or stop in the signal from outside		
RC2	Specified output voltage in 4-20mA from outside			
RSP	Specified thermocontroller temp. in 4-20mA			
MON	Monitor, Output 4-20mA signal the t	emperature of th	ne cooling object.	
RS485	RS-485 Communication	FPR	Front Protection Rail	
IOT	IOT function	RPR	Rear Protection Rail	
TCB	Thermocouple break alarm PM Pyrometer mounted surface.			
AP	Cooling air pressure shortage alarm FX570 Flexible Stand for Pyrometer			
Pyrometer	Pyrometer to choice of applications, and then fitted adjusted to the heater controller.			
Power Cable	Manufacture the specification of the power cable.			

If user need a function other than the above, please contact us.

[Note]

When the to add a function, there is that the external dimensions changes.

Control method	Time division PID control
Current temperature measurement	K thermocouple
Power-supply voltage	AC100V~240V
Rated pressure	0.05MPa∼0.7MPa
Rated flow rate	300L/min
D/#	ACCPFM-0.7MPa-300L
Model	Air Blow Cooler controller
Heet tee	L O. LIJ

Date 2020/5/13 Draw Y.Shimoda **Heat-tech Co.,Ltd.**

4. Manual halogen heater controller HCV series



Equipped with a dial, user can manually voltage control of the halogen heater.

Color universal design type HCV-CUD / HCVD-CUD

A blue indicator light is used to create a color scheme that is easy for anyone to see.

Please specify additional CUD to the model of your order.

[Specifications]

			Power
D/#	Power Supply	Power Supply Output	
HCV-AC100-240V/DC6V-25A	AC100~240V	DC6V-25A	Without
HCV-AC100-240V/DC12V-25A	AC100~240V	DC12V-25A	Without
HCV-AC100-240V/DC24V-12.5A	AC100~240V	DC24V-12.5A	Without
HCV-AC100-240V/DC36V-12.5A	AC100~240V	DC36V-12.5A	Without
HCV-AC100-240V-25A	AC100~240V	AC100~240V-25A	Without
HCV-AC100-240V-50A	AC100~240V	AC100~240V-50A	Without
HCV-AC100-240V-75A	AC100~240V	AC100~240V-75A	Without
HCV-AC220V/AC100V-25A	AC220V	AC100V-25A	Without
HCV-AC220V/AC120V-25A	AC220V	AC120V-25A	Without
HCVD-AC100-240V/DC12V-25A	AC100~240V	DC12V-25A	DC24V-0.5A
HCVD-AC100-240V/DC24V-12.5A	AC100~240V	DC24V-12.5A	DC24V-0.5A
HCVD-AC100-240V/DC36V-12.5A	AC100~240V	DC36V-12.5A	DC24V-0.5A
HCVD-AC100-240V-25A	AC100~240V	AC100~240V-25A	DC24V-0.5A
HCVD-AC100-240V-50A	AC100~240V	AC100~240V-50A	DC24V-0.5A
HCVD-AC100-240V-75A	AC100~240V	AC100~240V-75A	DC24V-0.5A

Options

D/#	Item and Description
CUD	Color universal design type blue indicator light
FPR	Front Protection Rail
RPR	Rear Protection Rail
LH	Lifting Handle
Power Cable	Manufacture the specification of the power cable.



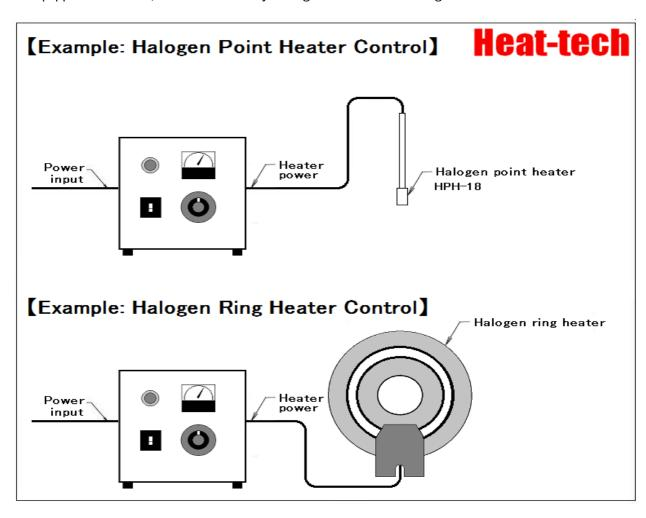


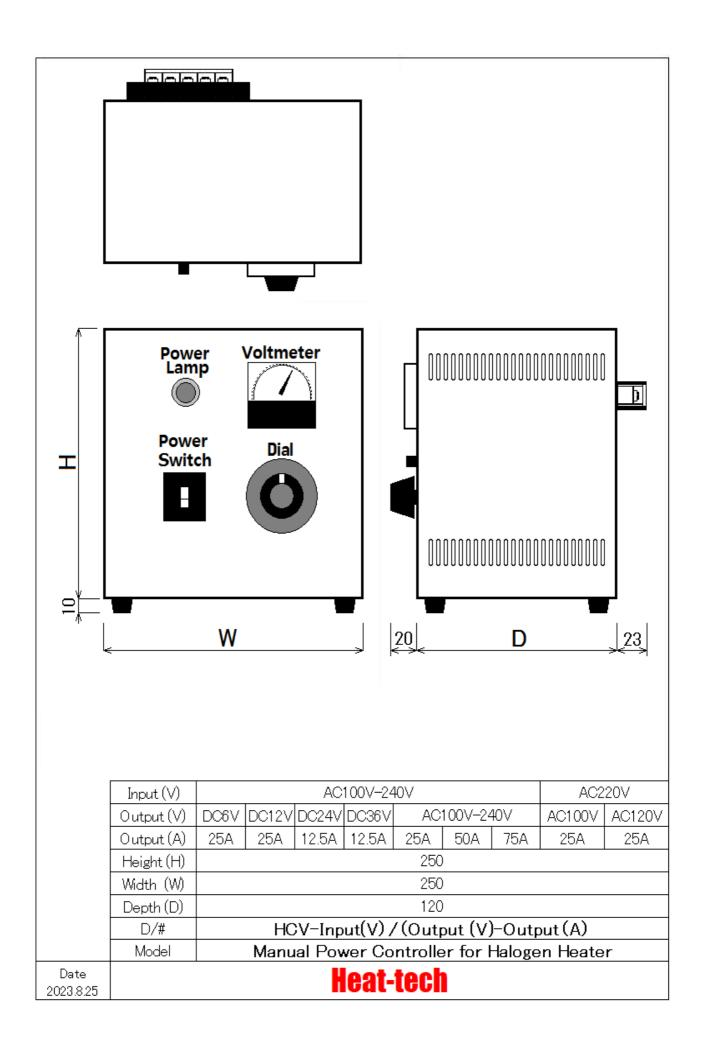


4-1.Standard type HCV



Equipped with a dial, user can manually voltage control of the halogen heater.

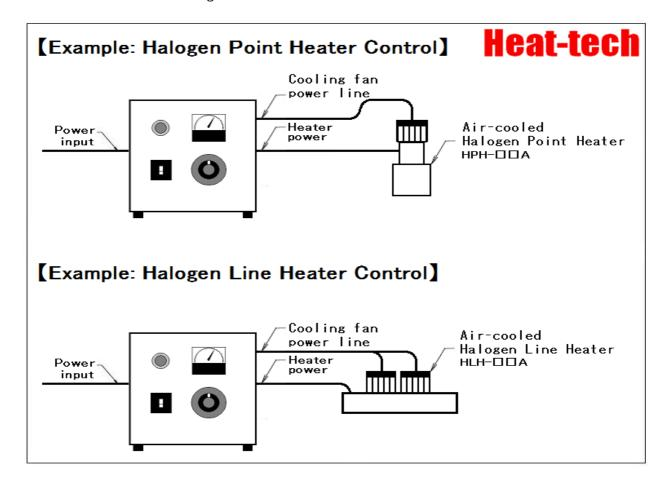


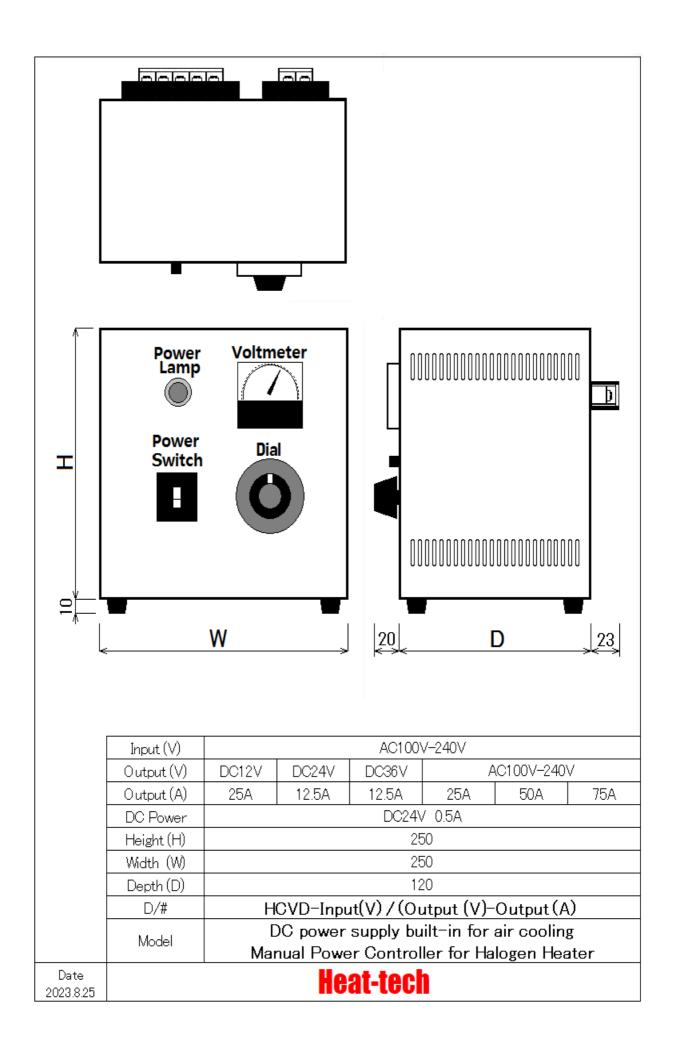


4-2.DC power supply built-in for air cooling type HCVD



Equipped with a dial and DC power supply for the air cooling fan, user can manually voltage control of the air-cooled halogen heater.



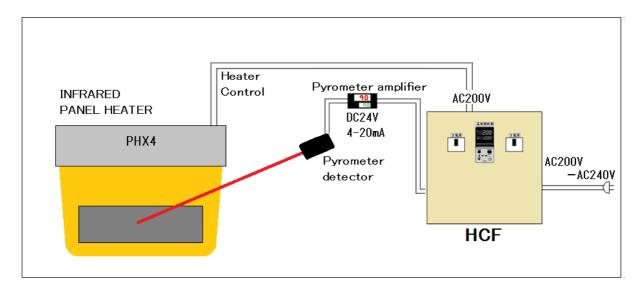


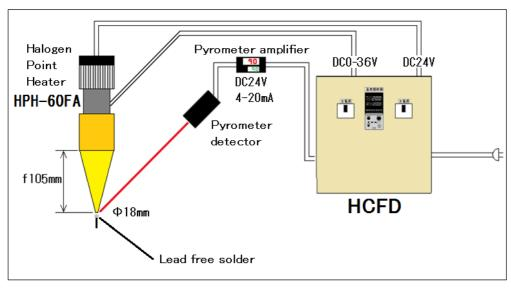
5. Heater controller feedback type for Pyrometer (Rradiation thermometer) HCF series

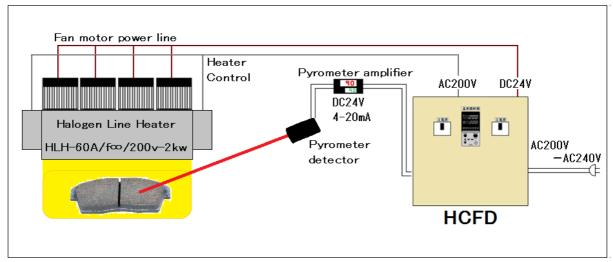


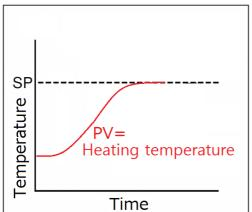
◆ Feature ◆

- 1 Feedback control can be performed using a radiation thermometer.
- 2 By overheating zero setting, providing a stable heating.
- 3 Equipped with an air-cooling fan power supply as an option, it allows feedback control of an air-cooled halogen heater.
- 4 By installing the front protection rail, the rear protection rail, and the handle as optional, it becomes the field specification.
- 5 If user need more sophisticated control, we recommend a high-end model "High-performance heater controller HHC2".









By overheating zero setting, providing a stable heating.

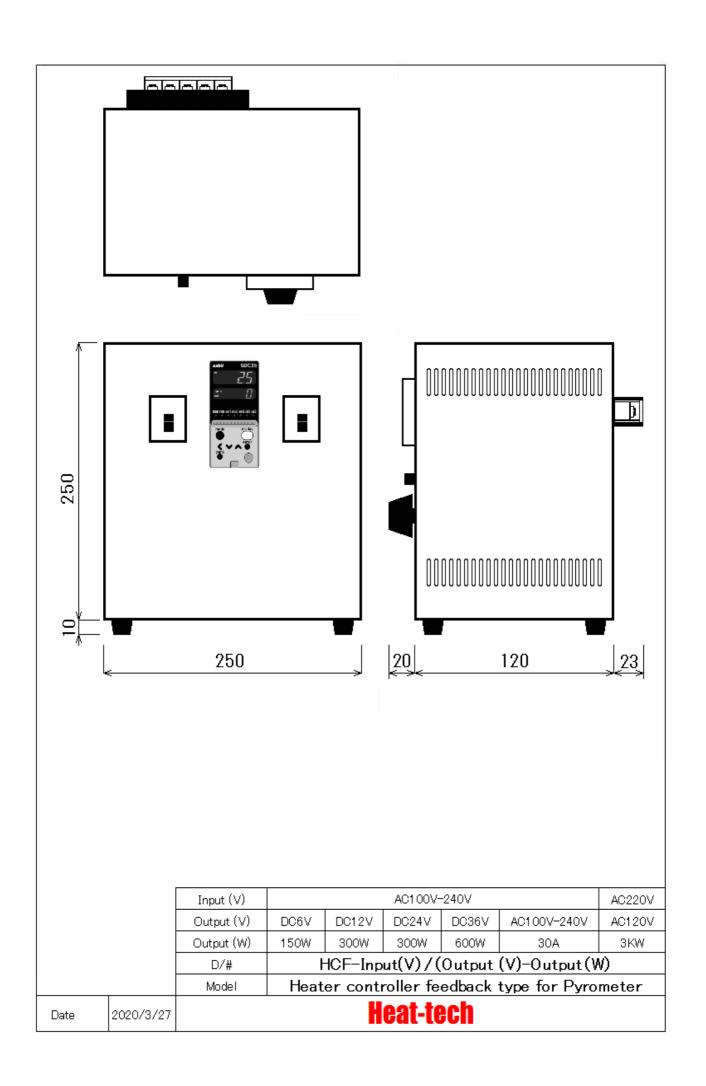
D/#	Input Power	Output	Power supply for cooling fan
HCF-AC100-240V/DC6V-150W	AC100~240V	DC6V-150W	With-out
HCF-AC100-240V/DC12V-300W	AC100~240V	DC12V-300W	With-out
HCF-AC100-240V/DC24V-300W	AC100~240V	DC24V-300W	With-out
HCF-AC100-240V/DC36V-600W	AC100~240V	DC36V-600W	With-out
HCF-AC100-240V-30A	AC100~240V	AC3KW/6KW	With-out
HCF-AC220V/AC120V-3KW	AC220V	AC120V-3KW	With-out
HCFD-AC100-200V/DC12V-300W	AC100~240V	DC6V-150W	DC24V-0.5A
HCFD-AC100-200V/DC24V-300W	AC100~240V	DC12V-300W	DC24V-0.5A
HCFD-AC100-200V/DC36V-600W	AC100~240V	DC24V-300W	DC24V-0.5A
HCFD-AC100-240V-30A	AC100~240V	DC36V-600W	DC24V-0.5A
HCFD-AC100V/AC100V-2.5KW	AC100~240V	AC3KW/6KW	DC24V-0.5A

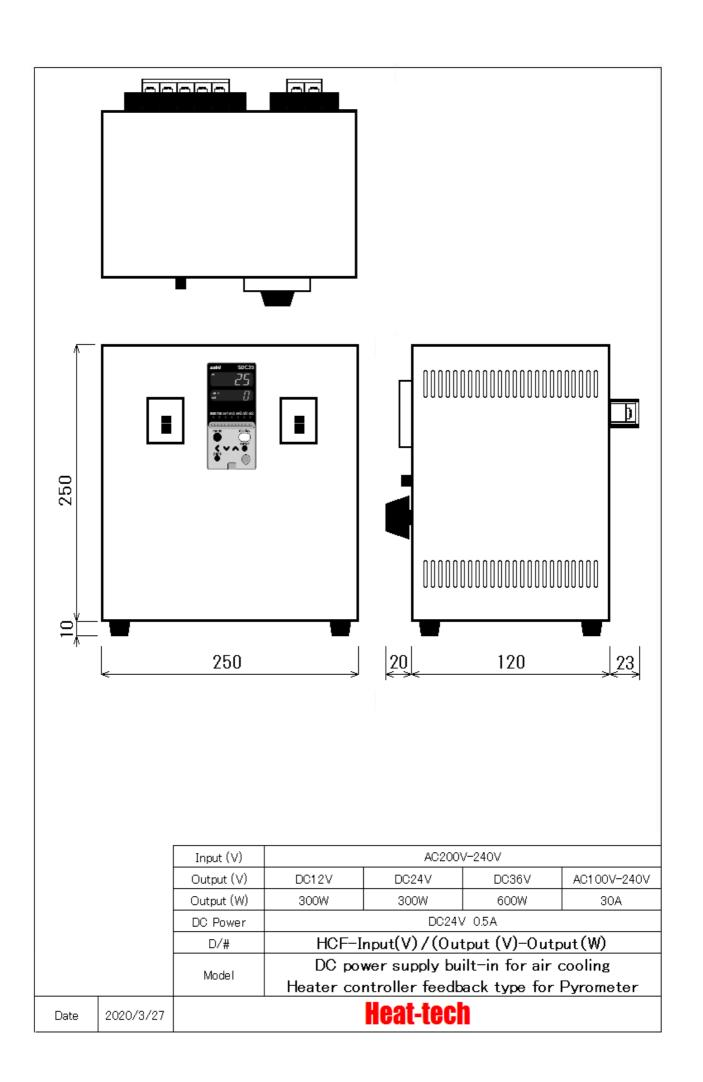
Options

D/# Item and Description				
FPR	Front Protection Rail			
RPR	Rear Protection Rail			
LH	Lifting Handle			
тс	Thermo couple input			
во	Heater burnout detection			
RC1	Heating start or stop in the signal from outside			
Pyrometer 0-500°C type	Output 4-20mA as 0-500°C.			
Pyrometer 0-1350°C type	Output 4-20mA as 0-1350°C.			
Power Cable	Manufacture the specification of the power cable.			
For high-performance control, Please select the high-end model "High-performance heater				

For high-performance control, Please select the high-end model "High-performance heater controller HHC2".

[Note] When the to add a function, there is that the external dimensions changes.

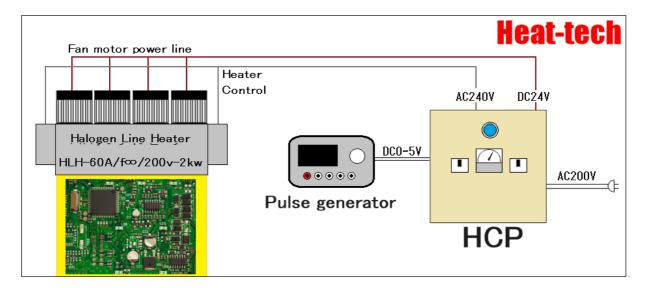




6. Pulse input heater controller for halogen heater HCP series



- ♦ Feature ♦
- 1 It can flash the halogen heater with a 0-5V pulse. Lock-in infrared exothermic analysis – can be used for lock-in thermography methods.
- 2 Sine curve irradiation of a halogen heater can be performed with a voltage of 0-5V.



By changing the applied frequency, it is possible to limit the region of the heat generating location. By changing the applied voltage, the heat generation state can also be changed. With low cycle application, there is a large temperature change and a large area is visible. With high cycle applications, it can be limited to small areas.

[Caution] Pulse flashing heating will shorten the life of the halogen heater.

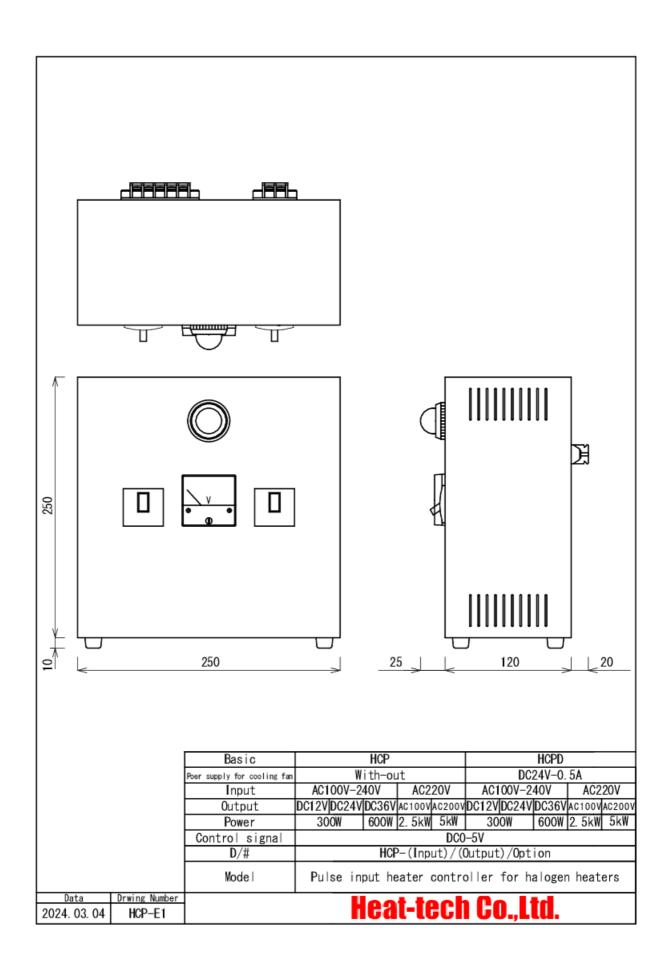
Model list

D/#	Input Power	Output	Power supply for cooling fan
HCP-AC100-240V/DC12V-300W	AC100~240V	DC12V-300W	With-out
HCP-AC100-240V/DC24V-300W	AC100~240V	DC24V-300W	With-out
HCP-AC100-240V/DC36V-600W	AC100~240V	DC36V-600W	With-out
HCP-AC220V/AC100V-2.5KW	AC220V	AC100V-2.5KW	With-out
HCP-AC220V/AC200V-5KW	AC220V	AC200V-5KW	With-out
HCPD-AC100-200V/DC12V-300W	AC100~240V	DC12V-300W	DC24V-0.5A
HCPD-AC100-200V/DC24V-300W	AC100~240V	DC24V-300W	DC24V-0.5A
HCPD-AC100-200V/DC36V-600W	AC100~240V	DC36V-600W	DC24V-0.5A
HCPD-AC220V/AC100V-2.5KW	AC220V	AC100V-2.5KW	DC24V-0.5A
HCPD-AC220V/AC200V-5KW	AC220V	AC200V-5KW	DC24V-0.5A

Additional specifications

D/#	Item and Description
FPR	Front Protection Rail
RPR	Rear Protection Rail
Power Cable	Manufacture the specification of the power cable.

For high-performance control, Please select the high-end model "High-performance heater controller HHC2". [Note] When the to add a function, there is that the external dimensions changes.



6. Speed proportional heater controller HCS series









HCS

HCS/SM

HCS/PM

HCS/SMPM

- User can specify the option CUD for Color Universal Design type.
 A blue indicator light is used, and the color scheme is easy for anyone to see.
- 2 The rotary encoder is used to control the heating temperature proportional to the speed of the belt conveyor or line. When the line stops, so does the heater.
- 3 HCSS can be heated only when there is a work in synchronization with the photoelectric switch.
- 4 HCSS saves energy because it stops heating when there is no work.
- 5 HCSS / SM can measure the temperature of only the object to be heated in synchronization with the photoelectric switch.
- 6 By attaching the front protection rail, back protection rail, and handle as options, it becomes a site movement specification.

Model configuration

Basic	Synchronous	Control	Power	Control	Additional	Contents
model			supply	current	function	
HCS						
	Nothing					Nothing
	S					Sensor synchronization function
		Nothing				Nothing
		F				Feedback control using a temperature controller and a radiation thermometer
			AC100~240V			Power supply voltage AC100-240V
				30A		Control current 30A
				60A		Control current 60A
				80A		Control current 80A
				100A		Control current 100A
		Nothing	Nothing			
					CUD	Color universal design type blue indicator light
					SM	Mounted on the surface of the speedometer
					PM	Mounted on the surface of the radiation thermometer
					DC24	24V DC power supply for cooling fan
					ВО	Heater disconnection alarm
					RC1	Remote control: Start / stop heating by external signal
					RC2	Remote control: Control the output voltage with an external 4 to 20mA signal
					RC3	Remote control: Set the target temperature with an external 4 to 20 mA signal
					MONT	Temperature monitor output 4-20 mA signal
		MONS	Speed monitor output 4-20 mA signal			
					FPR	Front protection rail
					RPR	Rear protection rail

[Optional product]

r-PP
Rotary encoder incremental type 100 pulse / rotation
Photoelectric switch for synchronization
Radiation thermometer 0-500°C type
Radiation thermometer 0-1350°C type
Power cable We will manufacture the specified power cable.
Flexible stand for radiation thermometer

6-1. Standard type HCS

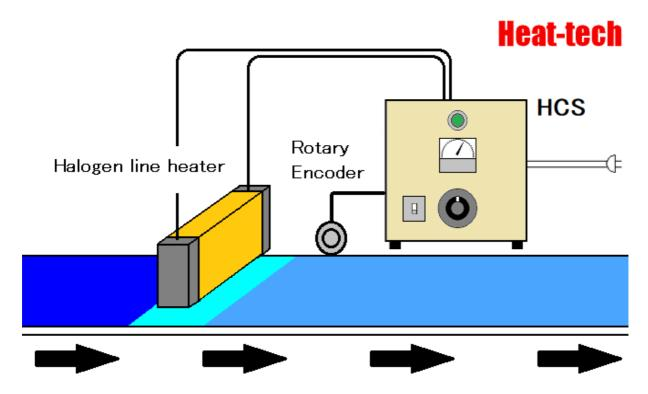


The rotary encoder is used to control the heating temperature proportional to the speed of the belt conveyor or line.

The heater output is increased when the line speed is increased, and the heater output is decreased when the line speed is decreased.

When the line stops, so does the heater.

Fine adjustment is made with the dial mounted on the surface.



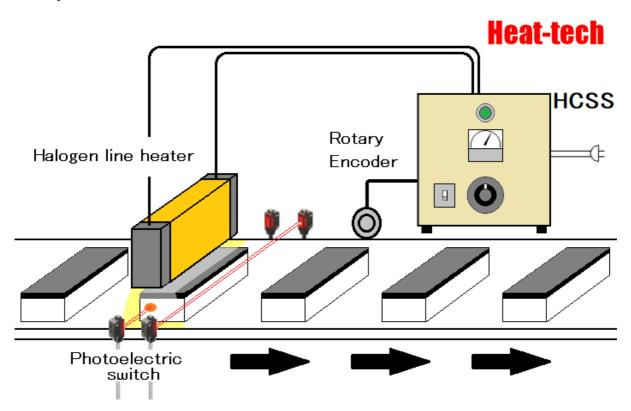
6-2. Sensor synchronization type HCSS



The rotary encoder is used to control the heating temperature proportional to the speed of the belt conveyor or line.

The heater output is increased when the line speed is increased, and the heater output is decreased when the line speed is decreased.

In synchronization with the photoelectric switch, heating is performed only when there is a work. Fine adjustment is made with the dial mounted on the surface.



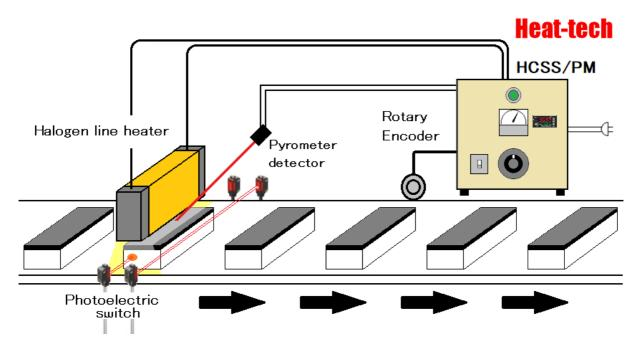
6-3. Radiation thermometer measurement type HCSS/PM

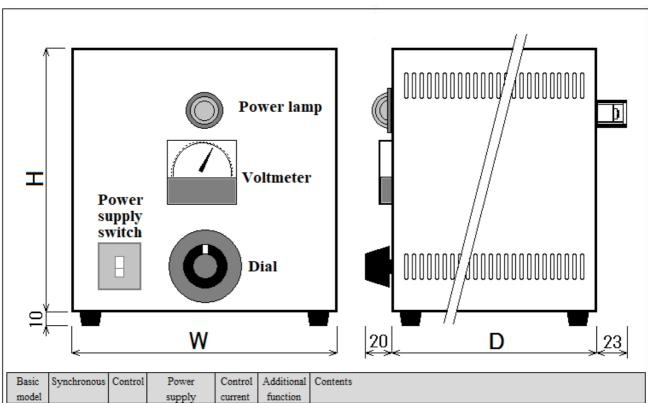


HCS/PM HCSS/PM

The heater output is increased when the line speed is increased, and the heater output is decreased when the line speed is decreased.

In synchronization with the photoelectric switch, heating is performed only when there is a work. At the same time, the surface temperature of the work is measured with a radiation thermometer. Fine adjustment is made with the dial mounted on the surface.





Basic	Synchronous	Control	Power	Control	Additional	Contents
model			supply	current	function	
HCS						
	Nothing					Nothing
	S					Sensor synchronization function
		Nothing				Nothing
		F				Feedback control using a temperature controller and a radiation thermometer
			AC100~240V			Power supply voltage AC100-240V
				30A		Control current 30A
				60A		Control current 60A
				80A		Control current 80A
				100A		Control current 100A
		Nothing	Nothing			
					CUD	Color universal design type blue indicator light
					SM	Mounted on the surface of the speedometer
					PM	Mounted on the surface of the radiation thermometer
					DC24	24V DC power supply for cooling fan
					ВО	Heater disconnection alarm
					RC1	Remote control: Start / stop heating by external signal
					RC2	Remote control: Control the output voltage with an external 4 to 20mA signal
					RC3	Remote control: Set the target temperature with an external 4 to 20 mA signal
					MONT	Temperature monitor output 4-20 mA signal
		MONS	Speed monitor output 4-20 mA signal			
					FPR	Front protection rail
					RPR	Rear protection rail

Power-supply voltage	AC100V-240V		
Control current	30A· 60A· 80A· 100A		
External dimensions	Height (H)250 x Width(W)250 x Depth(D)250		
D /#	HCS□□-AC100V~240V-(Current)/(Addition)		
Model	Speed proportional heater controller		
Date 2022.3.29	Heat-tech		

7. High-performance heater controller HHC2 series



[Feature]

HHC 2 is a heater controller that combines options with basic functions and is customized for use.

- Color universal design type can be specified CUD as an option. White, blue and yellow indicator lights, Blue and Yellow operation buttons. The color scheme is easy for anyone to see.
- "HHC2" has the ability to manually control the ON-OFF of the power, voltage. Current limit, slow-up, over-current breaker of voltage and so on, It incorporates enough safety equipment necessary to the halogen heater.
- Thermocontroller on-board of the option selected, there is a thermocouple specification or a radiation thermometer specification.
- In option selected, user can control of ON-OFF and the voltage is possible with the outside signal.
- The IOT-function of the option selected, user can confirm data such as, the set temperature, heating temperature, operation time, operation number of times, heater
- Using a duplication sensor of the optional selected, a over temperature alarm management is possible.
- Using a one-shot timer of the optional selected, an precision heating examination is possible.

Heating lamp

Alarm lamp

Heating stop switch

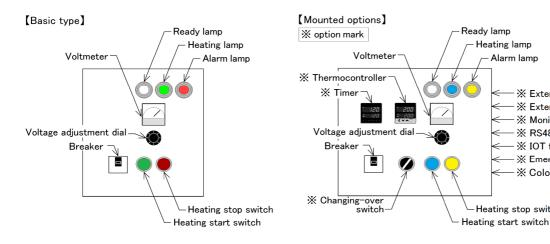
※ External ON-OFF

* Monitor output

X RS485 communication ※ IOT function

* External Voltage adjustment

※ Emergency stop signal input X Color universal design



D/#	Supply voltage	Heater voltage	Control current
HHC2-12v-25A	AC100-240v	DC12v	25A
HHC2-24v-13A	AC100-240v	DC24v	13A
HHC2-36v-15A	AC100-240v	DC36v	15A
HHC2-36v-28A	AC100-240v	DC36v	28A
HHC2-120V-25A	AC200-240v	AC120v	25A
HHC2-100v/240v-15A	AC100-240v	AC100-240v	15A
HHC2-100v/240v-30A	AC100-240v	AC100-240v	30A
HHC2-100v/240v-60A	AC100-240v	AC100-240v	60A

[Standard Function]

Power-supply voltage	AC100V~240V 50/60Hz
DC Control current	12v-300w / 24v-300w / 36v-500w / 36v-1kw
AC Control current	15A / 30A / 60A
Analog voltmeter	The output voltage of Halogen Heater is indicated by the analog meter.
Manual ON-OFF	Output ON-OFF by switch of the panel.
Manual adjustment	Adjustable voltage from 0 to 98% by 4-20mA signal from Remote.
AC power soft-start	At startup, the inrush current is controlled by increasing the voltage slowly.
Overcurrent protect	The power semiconductor device is protected from the excessive current.
Burnout detect	With heater burnout detection and display. AC output type limited installed.
Usage environment	Temperature 0 ~ 45 °C Humidity 10% to 95% (non-condensing)
External dimensions	Width 300 x height 300 x depth 300 mm

[Options]

Coptions	
Abbreviation	Contents
	or universal design type white-blue-yellow indicator light and operation switch.
TC	Thermo controller : Thermo couple input
TP	Thermo controller: Pyrometer input
PM	The Pyrometer and mounted surface.
SV	Supervisor function for Over-heat protect or Target-heating
HL	High-Low Control for rapid-heating or preheating
TMR1	Mounting surfaceFor one-shot heating
TMR2	Mounting surfaceFor thermal holding time
TMR3	Mounting surfaceHeating time for the predictive maintenance
BZ	The buzzer sounds after the time is up.
RC1	Heating start or stop in the signal from outside
RC2	Specified output voltage in 4-20mA from outside
RSP	Specified thermocontroller temp. in 4-20mA
MON	Output in 4-20mA present temp. to the outside
RS485	RS-485 Communication
IOT	IOT function
AirV	Air opening and closing valve
OFDT	Air closing valve, heating stop after the cooling timer 5 minutes
WP	Cooling water pressure shortage alarm
AP	Air Blow Heater and terminal cooling air pressure shortage alarm
DC24	DC24V power supply cooling fan
CFS	Cooling fan stop detection signal processing
FPR	Front Protection Rail
RPR	Rear Protection Rail
Pyrometer	Pyrometer to choice of applications, and then fitted adjusted to the heater controller.
Power Cable	Manufacture the specification of the power cable.

X If user need a function other than the above, please contact us.

[Note] When the to add a function, there is that the external dimensions changes.

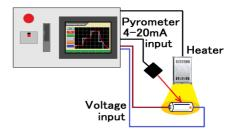
8.Stepset Controller Profile-maker SSC series



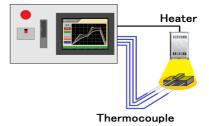
- Heating data can be taken out easily from a memory card slot in the panel surface.
 - Memory card data folder function



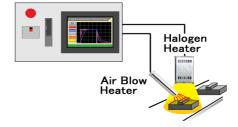
- Multistep setting can be done easily by a touch panel display.
 - Multistage setting function
 - Gradient setting function
 - Sine curve setting function



- By setting the heating temperature and time, this can precise heating test.
 - One-Shot heating function
 - Trigger Shift function (optional)
- From multiple sensors, can be heating test by setting any of the input to the reference temperature.
 - Multi-monitor function
 - Reference temperature input selection function
 - Average value control function



- Multi-loop supervisor function built-in.
 - That can cooperative control several heaters.
 - 2 heater coordination heating function (2-loop)
 - 2 heater independent heating function (2-loop)
 - 3 heater coordination heating function (3-loop)
 - 3 heater independent heating function (3-loop)
 - 4 heater coordination heating function (4-loop)
 - 4 heater independent heating function (4-loop)





Design Number	Input	Output	Power	Loop	Signal	Dimension
SSC-DC12V-300W-1L	AC85-264v	DC3-12v	300w	1Loop		Standard
SSC-DC24V-300W-1L	AC85-264v	DC5-24v	300w	1Loop		Standard
SSC-DC24V-600W-2L	AC85-264v	DC5-24v	300w x2	2Loop		Standard
SSC-DC36V-600W-1L	AC85-264v	DC7-36v	600w	1Loop		Standard
SSC-DC36V-1200W-2L	AC85-264v	DC7-36v	600w x2	2Loop		Standard
SSC-AC15A-1L	AC100-110	0/200-220v	15A	1Loop	Temp.	Standard
SSC-AC30A-1L	AC100-110	0/200-220v	30A	1Loop	input 4CH	Standard
SSC-AC30A-2L	AC100-110	0/200-220v	15Ax2	2Loop	/	Standard
SSC-AC45A-3L	AC100-110	0/200-220v	15Ax3	3Loop	Analog	Large
SSC-AC60A-1L	AC100-110	0/200-220v	60A	1Loop	input 4CH	Standard
SSC-AC60A-2L	AC100-110	0/200-220v	30Ax2	2Loop		Standard
SSC-AC60A-4L	AC100-110	0/200-220v	15Ax4	4Loop		Large
SSC-AC90A-3L	AC100-110	0/200-220v	30Ax3	3Loop		Large
SSC-AC120A-2L	AC100-110	0/200-220v	60Ax2	2Loop]	Large
SSC-AC120A-4L	AC100-110	0/200-220v	30Ax4	4Loop		Large

^{*1.}Temperature input: J,T,E,R,B,N,S,w5Re,w26Re,JPt100,Pt100

Standard Function

Memory card data folder	Read the heating data from the memory card, and can edit the tables and graphs in EXCEL.			
Multi-monitor	Displays the total 8CH of temperature input 4CH and analog input 4CH the trend graph.			
Multi-temperature	Multistage, Sign-curve and Gradient heating setting by a touch panel.			
Supervisor	Multiple signal and several heaters coordination heating function.			
One-shot heating	Heating time can be established by one shots from the preset temperature arrival value.			
Temperature input 4CH	K,J,T,E,R,B,N,S,w5Re,w26Re,JPt100,Pt100 4CH			
Analog input 4CH	±10V, ±5V, 0-10V, 0-5V, 1-5V, 0-20mA, 4-20mA 4CH			

Optional Function

	i unction	· ·			
TA4	Temperature and analog multiple input 4CH				
HL	High-Low Control for rapid-heating or preheating				
TR	When the trigger is input, and then shift move on to the next set temperature.				
RC1	Heating st	art or stop in the signal from outside			
RC2	Specified	output voltage in 4-20mA from outside			
RSP	Specified	thermocontroller temp. in 4–20mA			
PVMON	Monitor, (Output 4-20mA signal the temperature of the heating object.			
SVMON	Monitor, (Output 4-20mA signal the temperature of the set volume.			
RS485	RS-485 C	ommunication			
IOT	IOT functi	IOT function			
ACOUT	Power supply for AC Air cooling fan.				
DC24	DC24V power supply cooling fan				
AirV	Air opening and closing valve				
OFDT	Air closing valve, heating stop after the cooling timer 5 minutes				
ВО	With heate	er burnout detection and display. With current limiter.			
OVH	Over-heat Alarm. (For ABH/DGH□v-□w/□□/+2S type)				
WP	Cooling wa	ater pressure shortage alarm			
AP	Air Blow Heater and terminal cooling air pressure shortage alarm				
CFS	Cooling fan stop detection signal processing				
FPR	Front Protection Rail				
RPR	Rear Protection Rail				
Power Cab	le	Manufacture the specification of the power cable.			
+α	$+\alpha$ If user need a function other than the above, please contact us.				

^{*6.} When the function is added, there is a possibility that change is external size.

^{*2.}Analog input :±10V, ±5V, 0-10V, 0-5V, 1-5V, 0-20mA, 4-20mA

^{*3.}In order to use the water-cooled type halogen heater, water cooling system is required.

^{*4.}HLH of high output type requires a separate cooling air.

^{*5.}Nameplate will be created in designated language as much as possible.

General specification

Power supply	AC100-240∨
Internal current consumption	1.6A(except the heater output)
Ambient temperature	0~50°C (No freezing No condensation No dew)
Storage temperature	-10~+60°C (No freezing No condensation No dew)
Use and storage humidity	35~85%RH (No freezing No condensation No dew)
Withstand voltage	AC1500V 1minute Between power supply terminal and input and
	output terminals
Noise resistance	1500Vp-p Pulse width 1 μ s,50ns IECstandard compliant
	61000,4-2/3/4/6)
Insulation resistance	DC500MV- 5M Ω over (Between the power supply terminal and
	case)
Use atmosphere	No Dust, No terribly corrosive gas
Use altitude	2000m or less
External dimensions	Height 250mm width 400mm depth 270mm (Standard type)
Mass	About 5kg (Standard type)

Touch panel specification

Display element	Ultra-high brightness TFT color LCD
Display dots Number	VGA 640x480
LCD life	About 5000 hours (Normal temp. and humidity)
Backlight life	About 5400 hours (Normal temp. and humidity, Cold-cathode tube can not replaced)
Touch switch life	1million times or more (touch switch actuating force 0.98NT below)

Memory card specification

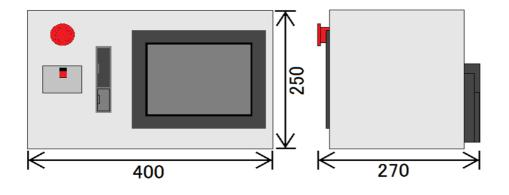
Storage element	CF compact flash card EEPROM
File type	CSV
Memory capacity	128MB
Number of rewrites	100,000 or more times
Storage capacity	Maximum 128MB, 262144 files



[Options Front Protection Rail]



[Options Rear Protection Rail]

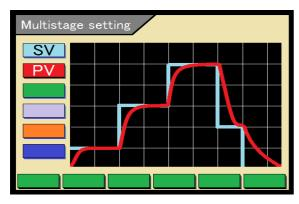


	Α	В	С	D	Е	F
1	10:00:00	25	26	25	24	
2	10:00:01	26	27	26	25	
3	10:00:02	27	28	27	26	
4	10:00:03	28	29	28	27	
5	10:00:04	29	30	29	28	
6	10:00:05	30	31	30	29	
7	10:00:06	31	32	31	30	
8	10:00:07	32	33	32	31	
9	10:00:08	33	34	33	32	
10	10:00:09	34	35	34	33	
11	10:00:10	35	36	35	34	
12	10:00:11	36	37	36	35	
13	10:00:12	37	38	37	36	
14	10:00:13	38	39	38	37	
15	10:00:14	39	40	39	38	
16	10:00:15	40	41	40	39	
17	10:00:16	41	42	41	40	
18	10:00:17	42	43	42	41	

Memory card data folder function

Read the heating data from the memory card, and can edit the tables and graphs in EXCEL.



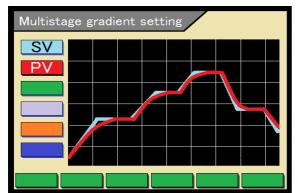


◆Multistage setting function

A processing method such as a decline of the surface tension by the heating and extinction of the residual stress can be considered.

Setting the reservoir of intermediate polymerization reaction Repeated heating and cooling method Maintenance of solution processing temperature Two-stage preheating quenching processing Gas nitriding processing Gas two-stage nitriding processing

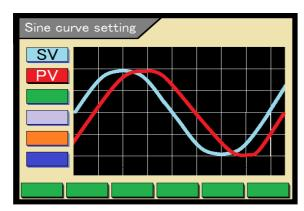
Gas two-stage nitriding processing Salt bath soft nitriding processing Gas soft nitriding processing



Gradient setting function

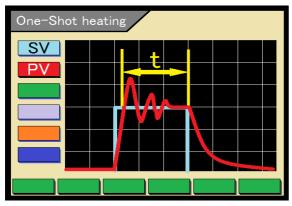
Important expansion and shrinkage rate, it is test for a precision material .

Trapezoidal control
Isothermal annealing
Management of recrystallization temperature
Slow heat → annealing → slow cooling process
Two-stage annealing
Age hardening treatment



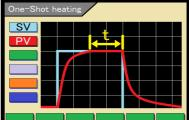
Sine curve setting function

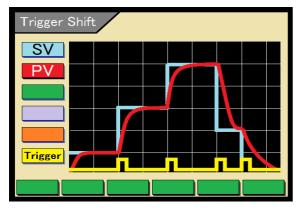
Heat cycle test of an electronic device. Aging accelerated test of an electronic device.



♦One-Shot heating function

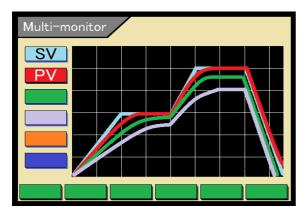
- •The condition shortening of the tact time
- · The tempering time management
- · The normalizing time management





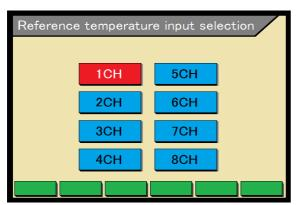
Trigger Shift function (optional)

When the trigger is input, and then move on to the next set temperature.



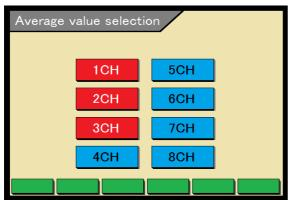
◆Multi-monitor function

Temperature distribution can know in real time.



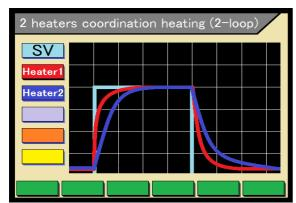
◆ Reference temperature input selection function

The sensors can be multiple mounting, heating the any position on the reference or the best, can evaluate the mounting position.



◆Average value control function

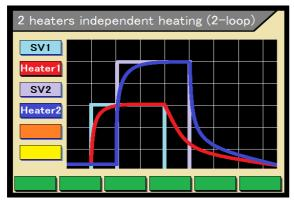
The sensor can be multiple mounting, the heating evaluate the position of the virtual to the reference.



◆ 2 heater coordination heating function (2-loop)

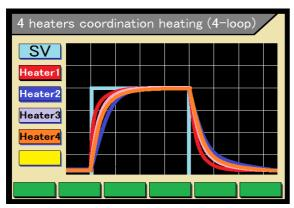
Heat the one object, use the air blow heater and halogen heater.

Heat the one object, use the two halogen heaters.



◆2 heater independent heating function (2-loop)

A certain areas is heated uniformly using several heaters.



◆ 4 heater coordination heating function (4-loop)

A certain areas is heated uniformly using 1 heater.

9.For Ultraviolet rays point type irradiator UVP-30 Manual power supply controller UVPC3.6V



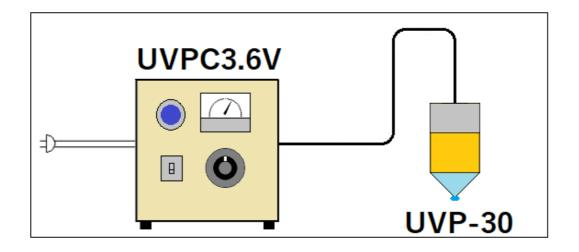
- Olor universal design UVCP3.6V series
- A blue indicator light has been adopted to make it easy for anyone to see.
- A dial is included to allow manual current control of the UVP-30 at 3.6V.
- ※ Note Cannot be used for UVP-60.

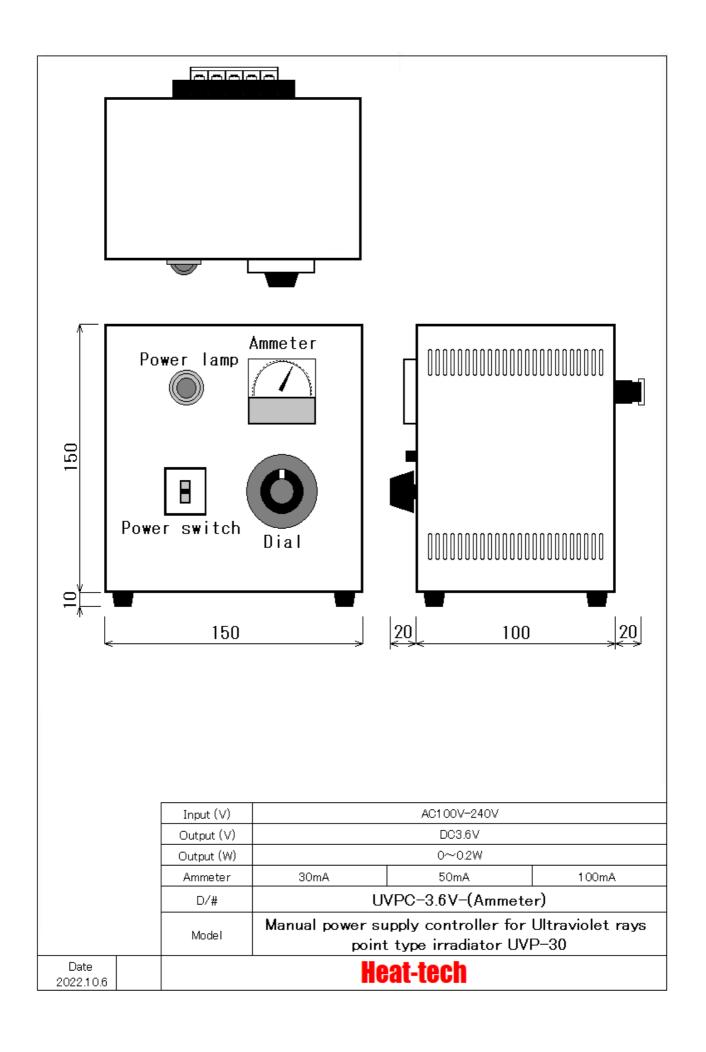
[Specifications]

D/#	Input Vpltage	Output Voltage	Ammeter
UVPC-3.6V-30mA	AC100~240V	DC3.6V	30mA
UVPC-3.6V-50mA	AC100~240V	DC3.6V	50mA
UVPC-3.6V-100mA	AC100~240V	DC3.6V	100mA

Paid additional specifications

D/#	Item and Description
FPR	Front Protection Rail
RPR	Rear Protection Rail
LH	Lifting Handle
Power Cable	Manufacture the specification of the power cable.





10.For cold cathode low pressure mercury lamps For Ultraviolet rays point type irradiator UVP-60 Manual power supply controller UVPC-1500V



- Color universal design UVPC-1500V series
- A blue indicator light has been adopted to make it easy for anyone to see.
- It has a built-in inverter and can light UVP-60 and cold cathode type ultraviolet lamps.
- ※ Note Cannot be used for UVP-30.

[Specifications]

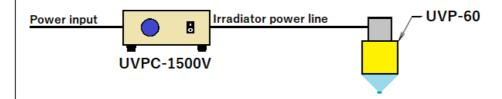
D/# Input Vpltage		Output Voltage	Current	
UVPC-1500V	AC100~240V	Max. 1500V rms	Max. 20mA	

Paid additional specifications

D/#	Item and Description
FPR	Front Protection Rail
RPR	Rear Protection Rail
LH	Lifting Handle
Power Cable	Manufacture the specification of the power cable.

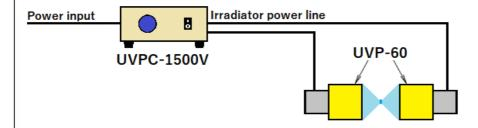
Heat-tech

[Usage example: UV point type irradiator UVP-60]

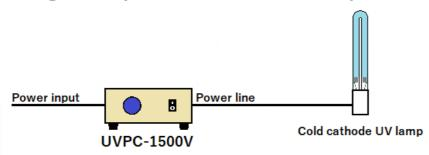


[Usage example:

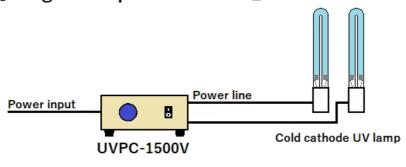
UV point type irradiation device UVP-60 2 unit control

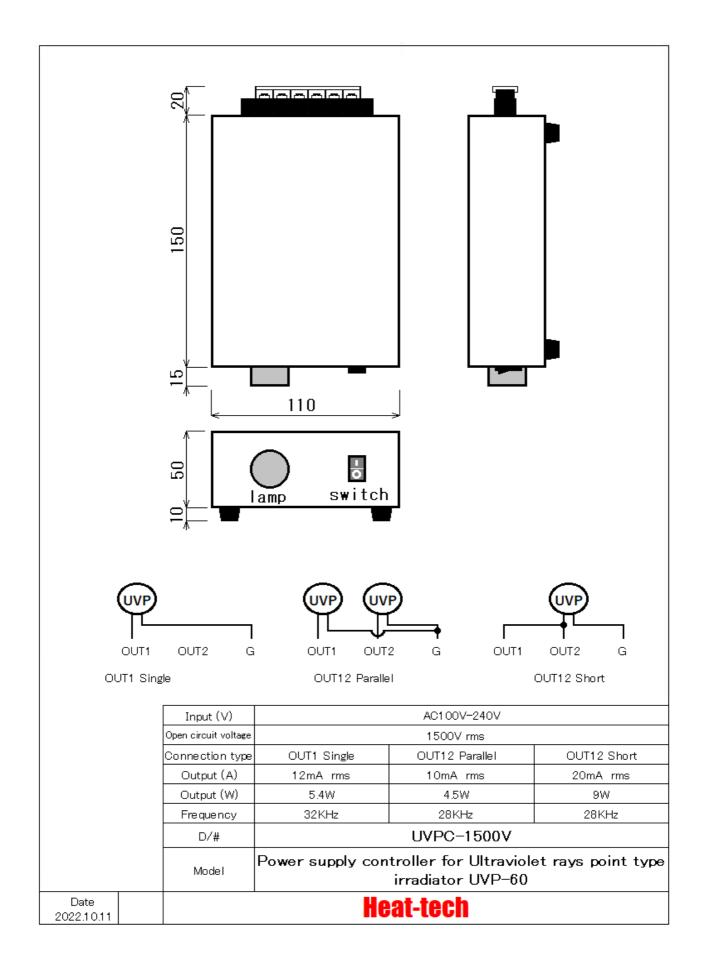


[Usage example: cold cathode UV lamp control]



[Usage example: Control of 2 cold cathode UV lamps]





11. Power Cable for Heater Controller

Manufacture the specification of the power cable.



Round terminal

Type A	Type B	Type C	Type D	Type E	Type F
1 1		••		••	
Type G	Type H	Type I	Type J	Type L	
	* **		•••	•••	

N E M		15 AMPERE		20 AN	20 AMPERE		IPERE
VOLT	M	Receptacle	Plug	Receptacle	Plug	Receptacle	Plug
125 V	L1	(i) (ii) (iii) (ii	2				
250 V	L2	L1-15R	L1-15P	L2-20R	L2-20P		
125 V	L5	L5-15R	L5-15P	(5) L5-20R	L5-20P	(°) L5-30R	L5-30P
250 V	L6	(2) L6-15R	L6-15P	() L6-20R	L6-20P	() L6-30R	L6-30P
277V, A.C.	L7	L7-15R	L7-15P	(1) L7-20R	(1)	(§) L7-30R	L7-30P
480 V	L8			(1) L8-20R	L8-20P	() L8-30R	L8-30P
600 V	L9			L9-20R	L9-20P	(§) L9-30R	L9-30P

When the plug or the connector which the upper figure does not have are necessary, we will manufacture as much as possible.

<< Quotation model specification method >>

(Heater controller model) - (Plug shape) - (Cable length)

<< Quotation example >>

HCA-AC100/220V-15A-TypeA-5m

No-touch High Temperatures Hating

Heat-tech

HEAT-TECH CO., LTD.

http://www.heater.heat-tech.biz/

International Medical Device Alliance IMDA 1-6-5 Minatojima Minamimachi Chuoku Kobe 650-0047 Japan TEL 81-78945-7894 FAX 81-78945-7895 E-mail info@heat-tech.biz